

Introduction

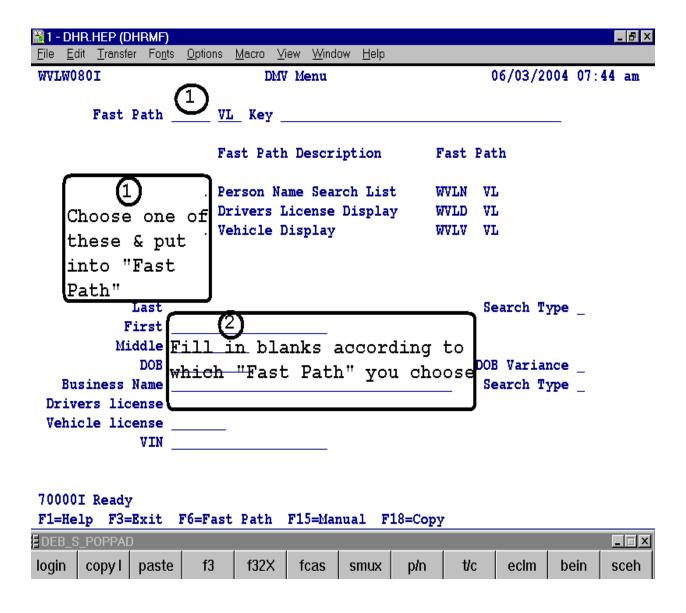
This is a guide to the DMV screens. It provides information about codes and fields that are most useful to staff. These screens display information on ODL's, Vehicle ownership and address.

Also, located on the bottom of the screens are a list of helpful keys to help maneuver through the screens.

PLEASE NOTE, YOU WILL NOT BE ABLE TO ACCESS THESE SCREENS FROM WEBM.

WVIR	DMV MENU	WVIR {enter}
WVLN	SEARCH BY NAME	WVLN in FastPath, fill in Name, {press F6} or WVLN,last name,(space) first name
WVLD	DRIVER'S LICENSE DISPLAY	WVLD,ODL# or F21 from WVLN
WVLV	DMV VEHICLE DISPLAY	F22 from WVLD
WVLV	VEHICLE LIST DISPLAY	F24 from WVLV

WVIR {ENTER}



Information you will find on WVIR:

- 1. Choose either:
 - a. Person Name Search List WVLN
 - b. Drivers License Display WVLD
 - c. Vehicle Display WVLV
 - i. Type one of the above into the Fast Path
- 2. Fill in the coordinating blanks

WVLN Person Name Search

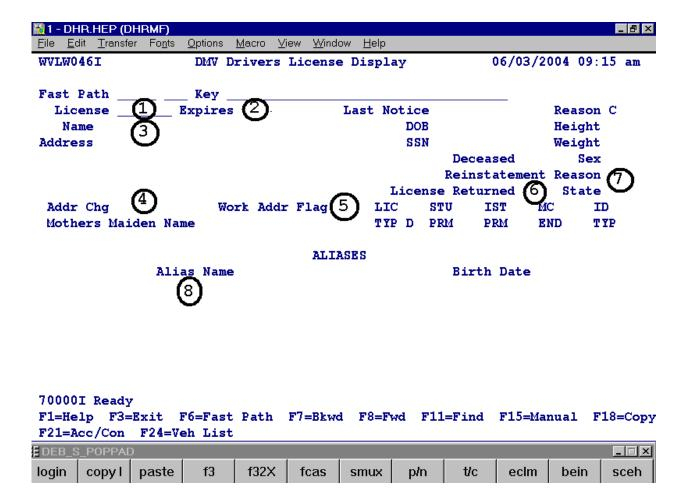
1 - DHR.HEP (DHRMF) File Edit Transfer Fo <u>n</u> ts Optio	ns <u>M</u> acro <u>V</u> iew <u>W</u> indow <u>H</u> elp			_ & ×
WVLW049I Perso	on Name Search List Screen Key	06, Row	/03/2004 08 1 thru 2	:24 am of 2
Last M MINNIE DOB	Person Search Type E Middle DOB Variance 0	<u> </u>		
(S) Name M , MINNIE D M , MINNIE	YR Make STL City 87 TOYT PU MEDFORD 01 CHEV 4D SALEM	Veh Lie	c Drv Lic	DOB
- PR , PIINNIE	2 3	4	5	6

F1=He	I Ready lp F3= rv Lic	Exit 1	F6=Fast eh Dsp	Path F24=Ve	F7=Bkwo	d o	wd F11	L=Find	F15=Mai	nual :	F18=Copy
EDEB_S	S_POPPAE)									_ ×
login	сору І	paste	f3	f32X	fcas	smux	p/n	t/c	eclm	bein	sceh

Information you will find on WVLN:

- 1. If more then one person you will need to put an "X" on the dot in front of the name; then choose one of the screens that can be found on the tool bar {see #7}.
- 2. Year, Make and Model of their vehicle
- 3. City vehicle is registered in.
- 4. Vehicle license number
- 5. Drivers' license
- 6. Date of Birth
- 7. Tool bar to navigate through different screens
 - i. F21 Driver's License
 - ii. F22 Vehicle Display
 - iii. F24 Vehicle List

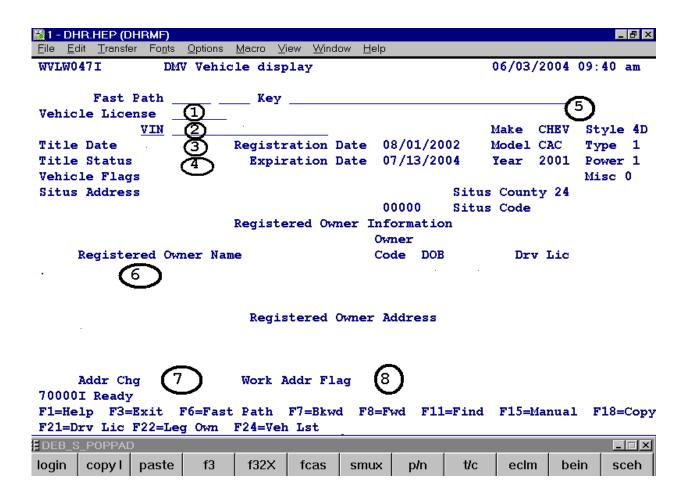
WVLD {from WVIR or F21 from WVLN} DRIVERS LICENSE DISPLAY



Information you will find on WVLD:

- 1. Drivers License Number
- 2. Date License Expires
- 3. Name and Address
- 4. Last date address was changed
- 5. Work Address for hardship license
- 6. Reason license returned
- 7. Reinstatement reason
- 8. Alias names

WVLV, {from WVIR or F22 from WVLD} DMV VEHICLE DISPLAY



Information you will find on WVLV:

- 1. Vehicle License number
- 2. Vehicle's VIN number
- 3. Title Date
- 4. Title Status
- 5. Information on the vehicle
- 6. Registered owners' name and address
- 7. Date of last address change
- 8. Work address flag for hardship license

WVLV, {from WVIR or F24 from WVLD} VEHICLE LIST SCREEN

VVLW048I	Veh:	icle List Sc:	reen	06	/03/2004	09:57	am
				Row	1 thru	5 of	
ast path							
rivers Licen							
ehicle Licen	se <u>2</u>						
V	IN 3						
Name	YR Make	ST City	Lic No	Vehicle Id	No	DOI	
. (4)	(5) (6)	(7)(8)	ூ	ര		060	025
. —			_	_		060	025
						060	025
						090	065
						010	065

	I Ready lp F3=		F6=Fast	Path	F7=Bkwd	F8=F	wd F11	.=Find	F15=Max	nual 1	F18=Copy
EDEB_S	_POPPAI)									_
login	copy I	paste	f3	f32X	fcas	smux	p/n	t/c	eclm	bein	sceh

Information you will find:

- 1. Drivers License Number
- 2. Vehicle License Number
- 3. Vehicle Vin Number
- 4. Owner Name
- 5. Vehicle Year
- 6. Vehicle Make
- 7. Vehicle Model
- 8. City listed in
- 9. License Number
- 10. Vehicle ID Number